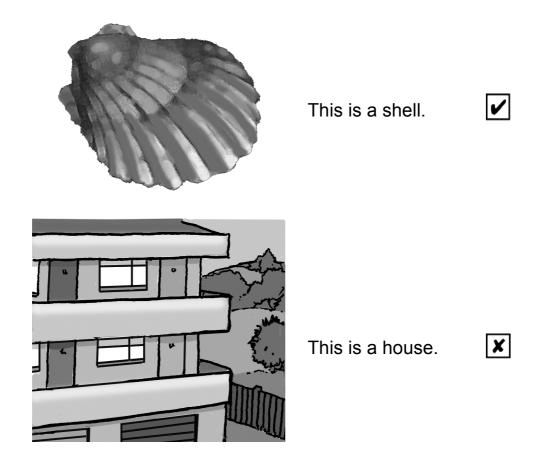
Part 1 - 5 questions -

Look and read. Put a tick (\checkmark) or a cross (X) in the box. There are two examples.

Examples



Questions

1



Part 1 - 5 questions -

2



This is an eye.

3




This is a plane.

4



This is a street.


5



This is a banana.

Part 2 - 5 questions -

Look and read. Write yes or no. There are two examples.



Examples

	The woman is sitting in the park.	<u>yes</u>		
	There's a bike under the chair.	<u>no</u>		
Questions				
1	The man is eating.			
2	There are four ice-creams in the picture.			
3	The children are in front of the shop.			
4	The girl in the boat is waving.			
5	There is a hat in the water between two lizards	S		

Part 3 - 5 questions -

Look at the pictures. Look at the letters. Write the words. There is one example.

Example



<u>s o c k</u>

c s k o

Questions

1



2



3



h r t s i

4



5

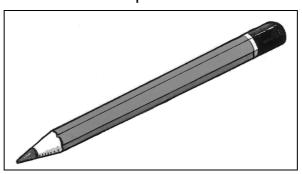


sr teos ur

Part 4 - 5 questions -

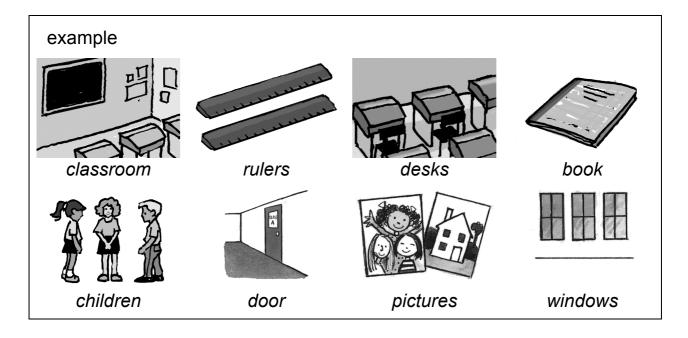
Read this. Choose a word from the box. Write the correct word next to numbers 1–5. There is one example.

A pencil



You can see me in the _______ at school. (1) ______ at school. (1) ______ want me when they have their lessons. You can find me on their (2) _______. They put me with their pens, rubbers and (3) ______. I can write in a (4) ______. I can draw black and white (5) ______ too. When I am old I am very small.

What am I? I am a pencil.



Part 5 - 5 questions -

Look at the pictures and read the questions. Write one-word answers. There are two examples.



Examples

	How many frogs are there?	<u>two</u>
	What is the teacher doing?	drawing a <u>pineapple</u>
Q	uestions	
1	How many fish are there?	

Part 5 - 5 questions -



- 2 Who is pointing to the frogs?
- 3 Where are the frogs now? under the _____



- 4 What is the teacher holding?
- a
- 5 Where are the children putting the frogs? in the _____